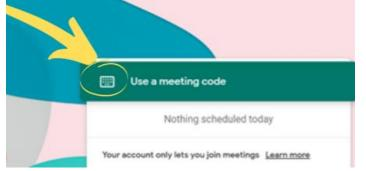
Logging onto Google Meet

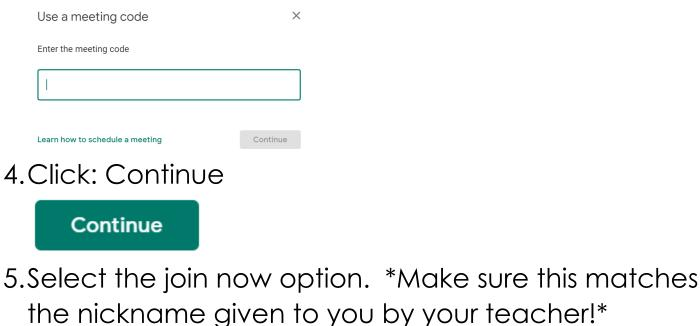
1.Go to meet.google.com

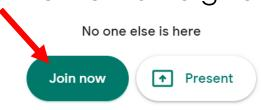


2.Click: Use a meeting code button



3.Enter your teacher's meeting code.



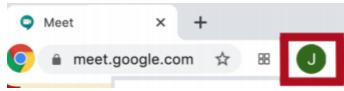


Google Meet Tools

Ŷ	Turn your microphone on and off
	Leave the Google Meet
	Turn your video on and off
00	See who is in the Google Meet
	View the Chat
CC	Turn automatic close captioning on
Turn on captions	and off

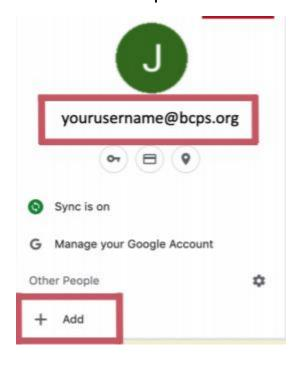
BCPS Google Account

- 1. Click the Google Chrome Icon.
- In the right corner of the browser should be a colored circle with the first letter of your name in it.



3. When you click on the circle, it should have your BCPS <u>username@bcps.org</u>.

If it doesn't you must select the add button and log into your BCPS account. Username: BCPS username@bcps.org Password: BCPS password for BCPS One



<u>FAQ</u>

1.1 don't know my teacher's meeting code.

Each teacher has a unique code you must enter to join the class. You will find their code on their Schoology page.

2.1 can't get into the meeting after I entered the code.

Make sure you have spelled everything correctly. You must be signed into your BCPS Google Account. Don't know if you are? See directions for signing into your BCPS Google Account.

3. I don't know how to sign into my BCPS Google account. I don't know the sign in username and password.

See step by step directions on how to sign in. Your username will be your BCPS One <u>username@bcps.org</u> and you will use your BCPS One password to log on.

4. I don't know my username or password for BCPS One.

Email your teacher for assistance.